

Current Journal of Applied Science and Technology

Volume 41, Issue 44, Page 24-42, 2022; Article no.CJAST.94139 ISSN: 2457-1024 (Past name: British Journal of Applied Science & Technology, Past ISSN: 2231-0843, NLM ID: 101664541)

A Bibliometric Analysis of Publications on Drinking Water Research in India

Krishna S. Maraddi ^a and Yuh-Shan Ho ^{b*}

^a University of Agricultural Sciences, Dharwad-580005, Karnataka, India. ^b Trend Research Centre, Asia University, No. 500, Lioufeng Road, Wufeng, Taichung-41354, Taiwan.

Authors' contributions

This work was carried out in collaboration between both authors. Both authors read and approved the final manuscript.

Article Information

DOI: 10.9734/CJAST/2022/v41i444010

Open Peer Review History:

This journal follows the Advanced Open Peer Review policy. Identity of the Reviewers, Editor(s) and additional Reviewers, peer review comments, different versions of the manuscript, comments of the editors, etc are available here: https://www.sdiarticle5.com/review-history/94139

Original Research Article

Received: 29/09/2022 Accepted: 02/12/2022 Published: 09/12/2022

ABSTRACT

Every creature on this planet needs water to survive and water is one of the most significant natural resources. A moderate attempt has been made in this study to understand the research trends in drinking water in India during the period of 1990 – 2019, based on Science Citation Index Expanded the Web of Science Core Collection by Clarivate Analysis. A total 74,277 documents were found, of which 68,029 research articles, in that 2903 articles were drinking water publications relating to India. The results indicated that the annual number of research articles have increased from about eight articles in early years 1990 to 269 articles in the latest year 2019. Also out of 2903 drinking water articles 2306 (79%) were country independent articles and 597 (21%) articles were internationally collaborative articles with 104 countries. The researchers used top three Web of Science categories 'environmental sciences', 'water resources' and 'toxicology'. The study found that the *Environmental Monitoring and Assessment* was the most productive journal and Indian Institutes of Technology was the most productive institution among top ten most productive institutions in India.

Curr. J. Appl. Sci. Technol., vol. 41, no. 44, pp. 24-42, 2022

^{*}Corresponding author: E-mail: ysho@asia.edu.tw;

Keywords: Scientometrics; SCI-EXPANDED; India; drinking water; environmental science.

1. INTRODUCTION

"Water is an important natural resource for sustaining life and the environment. Water is crucial for life and key to the survival of any species on earth, not only for human beings but also for all animals and plant species present on the earth" [21]. "We have always thought that water is available in abundance and the gift of nature. Water comprises from 75% body weight in babies to 55% in elders and is crucial for cellular homeostasis and life" [52].

"However, the phenomenal population growth has intensifying pressure on every natural resource to meet the demand of the world's evergrowing population, especially in Asia, particularly in India" [72]. "With the advent of the green revolution technologies, India has increased the consumption of fertilizer from 0.3 million metric tons in 1961 to 18.7 million metric tons in 2000, which resulted in a 170% increase in food grain production" [18]. "So that in India, over the past few decades not only the evergrowing population but also due to the urbanization, industrialization and unjudicial use of water resources has led to the degradation of water quality and reduction in per capita availability of safe drinking water" [2]. "The presence of various hazardous contamination like fluorides. arsenic. nitrate. sulphate. pesticides, other heavy metals, etc. in drinking water has been reported from different parts of India" [11,46, 60,61,69].

"In India, the priority research areas in are counties developing concerned with easement of disease burden, mitigating water scarcity, and enhancing food security" [62]. "Particularly drinking water research continues to attract huge interest from researchers"[16]. "This has lead to a surge in publication output in this area, especially in recent years" [37]. "In general, drinking water research is diverse, ranging from such aspects as hydrogeochemistry [22], availability assessments [66]. quality assessments [9] and treatment to policy and management issues". To facilitate progress in drinking water research in India, there is a need to consolidate the divergent knowledge base to focus India's research efforts in the disciplines.

"Attempts towards this desired data integration include several reviews by Indian researchers" [4,3,64]. While systematic literature reviews are used in interrogating research and policy issues in the subsequent periods, such reviews address only a limited scope of data and are unhelpful in consolidating divergent data in the open research fields like drinking water and even more so if the field of study is multidisciplinary with authorship that different socio-political and academic borders.

"For hundreds of years, drinking water-related research has become a multidisciplinary field which covers a wide spectrum, including studies on environmental sciences [43,78,1], biochemistry and molecular biology [5] and medicine research" [48]. "Bibliometric studies are based on quantitative statistical examination of publication trends, anchored on word cluster, and distribution of terms in article title, author keywords and keywords plus, among other indicators" [19,42].

"Bibliometrics is a tool that allows researchers or authors to analyze, interpret and improve indicators on the dynamics of scientific publications on a particular topic" [75]. "This bibliometric analysis provides the characteristics of the existing literature on a topic that helps future research directions, improves decisionmaking, and minimises errors" [76,14]. "It refers to the research methodology harnessed in the library and Information Sciences, which utilizes quantitative analysis and statistics to describe distribution patterns of publications within a particular topic field, institution and country" [65]. "Bibliometric analysis has been more used to evaluate the research performance in many fields such as occupational therapy [7], Adsorption Research [20], Drinking Water [19], Molecular Biology [26], Chemical Engineering [27], Materials Science [29], Algal - Bacterial Symbiotic in wastewater treatment [31], Neurotoxicity of nanoparticles [32], Metal-organic frameworks [34], dengue" [36].

Hence the necessity of this study is to Researchers and scientists who want to conduct research on drinking would find this publication to be of great use. And also to bibliometrically analyse the literature of Indian researches on drinking water which was listed in the Science Citation Index Expanded (SCI-EXPANDED), the Web of Science (WoS) core collection by clarivate analytics during the period from 1990 to 2019. The analysis included document type and language publications, collaborative countries, institutions and authors. This study has also analysed the top ten most frequently cited drinking water articles by India and research focus and their development trends.

2. METHODS

Data were retrieved on October 31, 2020, from the Science Citation Index Expanded (SCI-EXPANDED), the Web of Science Core Collection by Clarivate Analytics. According to Journal Citation Reports (JCR), it indexed 9.370 iournals with citation references across 178 Web of Science categories in SCI-EXPANDED in 2019. The terms "drinking water", "drinking waters", "drinkable water", "drinkable waters", and "drinking waterborne" [19] were searched in terms of topic (including title, abstract, authors' keywords, and KeyWords Plus) within the publication years ranging from 1990 to 2019. It has resulted 74,277 documents including 68,029 articles. The results then, refined by countries/regions of India. It has resulted 4,263 documents (5.7% of the 74,277 documents) including 3,917 articles (5.8% of the 68,029 articles). Recently, Ho pointed out that high percentage documents searched out by the terms of topic in Web of Science Core Collection were inappropriate in a bibliometric topic [31,32]. In 2012, a filter named 'front page' including document title, abstract, and author keywords was proposed to improve the searching method in bibliometric studies by Ho's group [20]. The were downloaded 4.263 documents into spreadsheet software, and additional coding was manually performed using Microsoft Excel 2016 for analysis [45,34]. After checking publication year and using the 'front page' as filter, 3,128 documents (73% of the 4,263 documents) including 2,903 articles (74% of the 3,917 articles) were drinking water publications in by at least one affiliation in India. Besides, the journal impact factor (IF₂₀₁₉) of each journal was obtained from the JCR in 2019. The affiliation of England, Scotland, Northern Ireland, Wales, and Anguilla has been reclassified as from the United Kingdom (UK).

"In SCI-EXPANDED database, the the corresponding-author is labeled as reprint author, but in this study, we used the term corresponding-author" "In [27]. а single institutional article, the institution is classified as the first-and the corresponding-author institution" [29]. "In multi corresponding-author articles, only the last corresponding-author, institute, and country were considered" [33]. "In a single-author article where authorship is unspecified, the single-author is both the first and correspondingauthor" [29]. In single-author articles with multi

affiliations, only the India institutes or the last institute and country were considered.

Three citation indicators to investigate the citations received by the publications were:

 C_{year} : "the number of citations from the Web of Science Core Collection in a particular year. C_{2019} : means the number of citations in 2019" [27].

 TC_{year} : "the total number of citations from the Web of Science Core Collection since publication year to the end of the most recent year. In this study, this is 2019 (TC_{2019})" [80,13].

 CPP_{year} : "citations per publication $(CPP_{2019}=TC_{2019}/TP)$, TP: total number of articles" [27].

3. RESULTS AND DISCUSSION

3.1 Document Type and Language of Publication

"Comparing the total citations of documents in the Web of Science Core Collection, a better citation indicator, TC_{year} is proposed as a repeatable and checkable scientific data [80,13], and it is widely used in bibliometric research in the last decade" [30,35]. "The relationship among document types and their citations per publication, CPP_{vear}, and the number of authors publication, APP, has recently been per proposed in a table" [58]. Eleven document types indexed by the Web of Science were found (Table 1). The document type of articles was the most popular, with a total of 2,903 articles (93% of 3,128 documents), the number of authors per publication is 4.6. The largest number of authors in an article is "Global, regional, and national comparative risk assessment of 84 behavioural, environmental and occupational, and metabolic risks or clusters of risks for 195 countries and territories, 1990-2017: A systematic analysis for the Global Burden of Disease Study 2017" [73] published by 1,042 authors from 621 institutes in 91 countries. "The document type of the reviews had the highest CPP₂₀₁₉ of 68, which can be attributed to the only classic review with TC₂₀₁₉ of 1,000 or more" [47], titled "Arsenic removal from water/wastewater using adsorbents: A critical review" [56] by Dinesh Mohan and Charles U. Pittman Jr. with TC₂₀₁₉ of 599, 451, and 2,027. In addition, the five of the top ten publications were reviews by Mohan and Pittman [56], Ayoob and Gupta [4] with TC_{2019} of 670 (rank 2nd), Kabra et al. [39] with TC₂₀₁₉ of 461 (rank 5th), Mohapatra et al. [57] with TC_{2019} of 420 (rank 6th), and

Pradeep and Anshup [636 with TC_{2019} of 411 (rank 8th). The *CPP*₂₀₁₉ of the reviews was 3.6 times than the *CPP*₂₀₁₉ of the articles. A total of 172 reviews were published widely in 113 journals. It should be pointed out that in the Web of Science Core Collection, documents can be divided into two types of documents. For example, "70 documents were classified as document types of proceedings papers and articles, thus the sum of the percentages is greater than100%" [75].

Only document-type articles were used for further analysis because it contains complete research ideas such as introduction, methods, results, discussions, and conclusions. The only non-English article titled "Case-controlled cohort health indicator study of an integrated fluorosis mitigation program in India" [24] was published in Spanish.

3.2 Characteristics of Publication Outputs

"In order to understand publications and their impact trends in a research topic, a relationship between the annual number of articles (*TP*) and their citations per publication ($CPP_{year}=TC_{year}/TP$) by the years" was proposed by Ho [28].

The relationship is shown in Fig. 1. The annual number of articles (TP) increased from about 8 articles in the early years 1990s to 269 articles in the latest years 2019. The exponential increase in the research articles on drinking water due to increase in the awareness of information technology [70]. Which would have helped data handling and transmission and assess to scientific information during 1990 to 2018 [77]. The period under study also coincided with increased support of the Indian Government to undertake research on drinking water.

From Fig 1 it is cleared that drinking water research in India is a developing study field. A similar trend in research is also reported in Africa [77].

Fig. 1 also shows that the mean citations were not constant, and the highest average number of citations (CPP=57) was observed for the articles published in the year 1995. "It is observed that the citations during the initial years from 1990 to 1994 published would likely to fluctuate more because some publications did not start to accumulate citations until a few years after publication. Articles published after 2005 showed that CPP was decreasing in the recent years articles did not get the more citations due to shorter time" [34].

3.3 Web of Science Categories and Journals

Journal Citation Reports (JCR) indexed 9,370 across 178 Web of Science categories in SCI-EXPANDED in 2019. A total of 2,903 drinking water articles published by India in SCI-EXPANDED were published in 785 journals which are classified among the134 Web of Science categories in SCI-EXPANDED. Altogether, 187 articles published in 71 journals were not in SCI-EXPANDED in 2019 without IF₂₀₁₉. Table 2 shows the top 12 productive Web of Science categories with more than 100 articles. A total of 1,320 articles (45% of 2,903 articles) were published in the top three categories: environmental sciences (820 articles: 39% of 2,903 articles), water resources (395; 14%), and toxicology (393; 14%). Development trends of categories in a research topic were compared using a figure [19].

Document type	TP	%	AU	APP	<i>TC</i> ₂₀₁₉	CPP ₂₀₁₉
Article	2,903	93	13,469	4.6	54,178	19
Review	172	5.5	677	3.9	11,647	68
Proceedings paper	70	2.2	282	4.0	1,939	28
Meeting abstract	17	0.54	89	5.2	14	0.82
Editorial material	11	0.35	23	2.1	37	3.4
Letter	11	0.35	26	2.4	53	4.8
Note	8	0.26	24	3.0	69	8.6
Correction	5	0.16	32	6.4	1	0.20
Book chapter	4	0.13	14	3.5	37	9.3
Retracted publication	2	0.064	6	3.0	6	3.0
News item	1	0.032	1	1.0	0	0

TP: total number of publications; AU: number of authors; APP: number of authors per publication; TC₂₀₁₉: the total number of citations from Web of Science Core Collection since publication year to the end of 2019; CPP₂₀₁₉: number of citations (TC₂₀₁₉) per publication (TP)

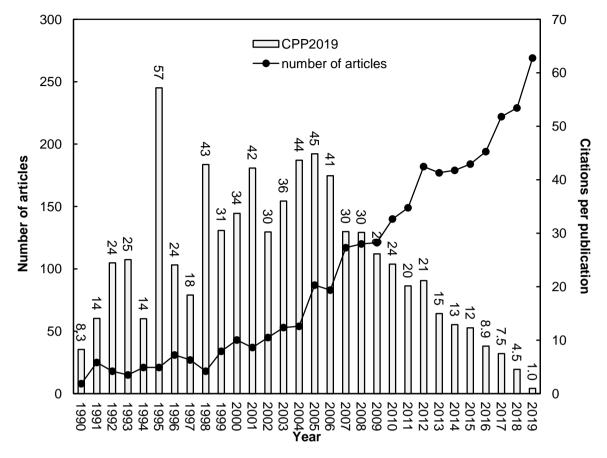


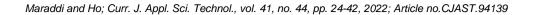


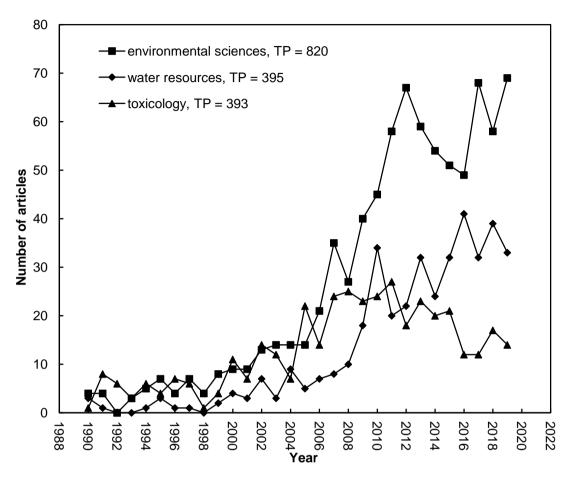
Table 2. The top 12 productive Web of Science categories with TP> 100

Web of Science category	TP (%)	APP	CPP ₂₀₁₉	No.J
environmental sciences	820 (28)	4.3	20	265
water resources	395 (14)	3.9	15	94
toxicology	393 (14)	4.5	26	92
public, environmental and occupational health	262 (9.0)	5.5	23	193
environmental engineering	240 (8.3)	4.3	28	53
multidisciplinary chemistry	213 (7.3)	3.7	9.4	177
chemical engineering	196 (6.8)	3.9	24	143
multidisciplinary geosciences	192 (6.6)	3.8	14	200
pharmacology and pharmacy	173 (6.0)	4.4	27	270
biochemistry and molecular biology	146 (5.0)	4.2	22	297
analytical chemistry	129 (4.4)	4.4	19	86
multidisciplinary sciences	108 (3.7)	4.3	11	71

TP: number of publications; APP: number of authors per publication; CPP₂₀₁₉: number of citations (TC₂₀₁₉) per publication (TP); No.J: number of journals in a Web of Science category

"It should also be noticed that journals could be classified in two or more categories in the Web of Science Core Collection, for instance, *Environmental Earth Sciences* was classified in environmental sciences, multidisciplinary geosciences, and water resources, and thus the sum of percentages was higher than 100%" [29]. Compare the top 12 categories, articles published in the category of environmental engineering had the highest CPP_{2019} of 28, followed by pharmacology and pharmacy with CPP_{2019} of 27, and toxicology CPP_{2019} of 26, while articles published in multidisciplinary chemistry had a CPP_{2019} of 9.4. Articles published in category of public, environmental and occupational health had the highest APP of 5.5 while articles published in multidisciplinary chemistry had an APP of 3.7.





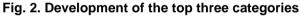


Table 3.The top10 productive journals

Journal	<i>TP</i> (%)	<i>IF</i> ₂₀₁₉	APP	CPP ₂₀₁₉	Web of Science category
Environmental Monitoring and Assessment	107 (3.7)	1.903	3.7	23	environmental sciences
Fluoride	67 (2.3)	1.000	3.5	21	public, environmental and occupational health toxicology
Environmental Earth Sciences	58 (2.0)	2.180	3.8	12	environmental sciences multidisciplinary geosciences water resources
Environmental Science and Pollution Research	46 (1.6)	3.056	4.5	14	environmental sciences
Desalination and Water Treatment	45 (1.6)	0.854	3.4	4.0	chemical engineering water resources
Current Science	44 (1.5)	0.725	3.4	11	multidisciplinary sciences
Journal of the Geological Society of India	42 (1.4)	0.899	3.6	5.0	multidisciplinary geosciences
Biological Trace Element Research	37 (1.3)	2.639	3.8	13	biochemistry and molecular biology endocrinology and metabolism
Journal of Hazardous Materials	34 (1.2)	9.038	3.9	62	environmental engineering environmental sciences
RSC Advances	31 (1.1)	3.119	3.9	11	multidisciplinary chemistry

TP: number of publications; IF₂₀₁₉: journal impact factor in 2019; APP: number of authors per publication; CPP₂₀₁₉: number of citations (TC₂₀₁₉) per publication (TP) The development of the top three categories was illustrated in Fig. 2. The total number of publications per year from the three categories with more than 300 articles. Among top three categories 'environmental sciences' contributed most with 820 publications followed by 'water resources' (TP= 395) and 'toxicology' (TP= 393) Number of publications readily showed that (Fig. 2), there is steady development with no period of rapid growth in all three categories up to 2005. After the 2005 environmental science category entered the phase of rapid growth up to 2019, the other categories showed little growth. The environmental sciences category is a broad and multidisciplinary science; hence there are more number of publications in this area as it covers Ecology, Wastes, Environmental Management, Forestry and Environment, Water Pollution, Nature and Natural Resources Conservation, Air Pollution, Wildlife and Plants and Pollution, While publications on drinking water research are less in the toxicology category as few national institutes are working on it in India [40].

The top 10 most productive journals are listed in Table 3 with journal impact factor (IF_{2019}) , number of authors per publication (APP), number of citations per publication (CPP₂₀₁₉), and Web of Science category. Four of the 10 journals were classified in the category of environmental Environmental Monitorina sciences. and Assessment published the most articles (107 articles; 3.7% of 2,903 articles). Compare the articles published in the top 10 journals; articles published in Environmental Science and Pollution Research had the highest APP of 4.5 while Desalination and Water Treatment and Current Science had an APP of 3.4, respectively. Articles published in Journal of Hazardous Materials had the highest CPP₂₀₁₉ of 62 which can be attributed to the highly cited article with

 TC_{2019} of 100 or more [29], titled "Fluoride in drinking water and its removal" [55] by Meenakshi and Maheshwari from the Indian Institute of Technology with TC_{2019} of 475. Besides, according to the journal impact factor, *Lancet* with one article, places first with the highest *IF*₂₀₁₉ of 60.392, followed by *Nature Reviews Disease Primers* with one article (*IF*₂₀₁₉=40.689), and *Advanced Materials* with one article(*IF*₂₀₁₉=27.398).

3.4 Collaborative Countries, Institutions and Authors

In India, 2,306 drinking water articles (79% of 2,903 articles) were country independent articles and 597 (21%) were internationally collaborative articles with 104 countries. The three publication indicators: internationally collaborative articles (CP). first-author articles (FP). and corresponding-author articles (RP) as well as citation indicator, CPP₂₀₁₉ were applied to compare the top 10 collaborative countries (Table 4). Four Asia countries, three European countries, two American countries, and one Oceania country were ranked on the top 10 of collaborative with India. South Africa with 20 articles ranked 12th, was the most collaborative country in Africa. The USA ranked the top in the three publication indicators with CP of 213 collaborative articles (7.3% of 2,903 articles), FP of 107 articles (3.7% of 2,903 first-author articles), and RP of 110 articles (3.8% of 2.884 articles). corresponding-author Articles collaborative with Sweden had the highest CPP₂₀₁₉ of 43 while articles collaborative with Saudi Arabia had a CPP₂₀₁₉ of 17. Three of the 69 highly cited articles by Stanaway et al. [73] with CPP₂₀₁₉ of 245, Kumar et al. [44] with CPP₂₀₁₉ of 128, and Mahata et al. [49] with CPP₂₀₁₉ of 109, were collaborative with Sweden.

Country	СР	CPP ₂₀₁₉	CPR(%)	FPR(%)	RPR(%)
USA	213	30	1 (7.3)	1 (3.7)	1 (3.8)
UK	52	24	2 (1.8)	2 (0.83)	2 (0.80)
Germany	46	23	3 (1.6)	3 (0.59)	3 (0.52)
Australia	35	27	4 (1.2)	8 (0.28)	7 (0.35)
Sweden	34	43	5 (1.2)	4 (0.41)	4 (0.45)
Canada	30	26	6 (1.0)	5 (0.38)	8 (0.31)
Japan	29	35	7 (1.0)	6 (0.34)	8 (0.31)
South Korea	28	18	8 (1.0)	8 (0.28)	10 (0.28)
Saudi Arabia	27	17	9 (0.93)	18 (0.10)	27 (0.035)
China	24	21	10 (0.83)	6 (0.34)	5 (0.38)

CP: total number of internationally collaborative articles; CPP_{2019} : citations per publication (TC_{2019}/CP); CPR(%): the rank and the percentage of internationally collaborative articles in the total India articles; FPR(%): the rank and the percentage of first-author articles in the total first-author articles; RPR(%): the rank and the percentage of the corresponding-author articles in the total corresponding-author articles

Institute	TP	TP	IP	СР	FP	FP	RP	RP	SP	SP
		R (%)	R (%)	R (%)	R (%)	CPP ₂₀₁₉	R (%)	CPP ₂₀₁₉	R (%)	CPP ₂₀₁₉
Indian Institutes of Technology	138	1 (4.8)	1 (5)	1 (4.5)	1 (3.3)	50	1 (3.5)	49	13 (1.1)	5.0
Jadavpur University	107	2 (3.7)	2 (2.9)	1 (4.5)	2 (2.6)	35	2 (2.7)	35	1 (6.4)	16
Bhabha Atomic Research Center	83	3 (2.9)	3 (2.8)	4 (2.9)	6 (1.7)	9.6	5 (1.7)	10	13 (1.1)	9.0
University of Madras	72	4 (2.5)	6 (2.5)	10 (2.4)	4 (1.9)	32	4 (1.9)	32	13 (1.1)	5.0
Panjab University	71	5 (2.4)	7 (2.3)	6 (2.6)	3 (2)	14	3 (2)	14	N/A	N/A
Anna University	64	6 (2.2)	12 (1.5)	4 (2.9)	11 (1.2)	13	10 (1.3)	13	N/A	N/A
Jawaharlal Nehru University	61	7 (2.1)	9 (1.7)	9 (2.5)	10 (1.3)	21	10 (1.3)	22	4 (3.2)	13
Council of Scientific and Industrial Research	60	8 (2.1)	11 (1.6)	8 (2.6)	9 (1.3)	26	9 (1.4)	25	5 (2.1)	12
(CSIR)										
Indian Veterinary Research Institute	60	8 (2.1)	12 (1.5)	6 (2.6)	12 (1.1)	19	12 (1.1)	19	N/A	N/A
Industrial Toxicology Research Centre	57	10 (2)	5 (2.6)	16 (1.3)	5 (1.7)	23	6 (1.6)	25	13 (1.1)	6.0

Table 5. Top 10 productive institutions

-

TP: total number of articles; TPR(%): the rank and the percentage of total articles in the total number of articles; IPR(%): the rank and the percentage of institutional independent articles; CPR(%): the rank and the percentage of inter-institutionally collaborative articles in the total interinstitutionally collaborative articles; FPR(%): the rank and the percentage of first-author articles in the total first-author articles; RPR(%): the rank and the percentage of the corresponding-author articles in the total corresponding-author articles; SPR(%): the rank and the percentage of the single-author articles in the total single-author articles; CPP(CPP₂₀₁₉): number of citations (TC₂₀₁₉) per publication (TP); N/A: not available In total, 1,465 articles (50% of 2,903 articles) were institute independent articles and 1.438 inter-institutionally collaborative were (50%) articles. The six publication indicators [34]: total number of articles (TP), institutional independent articles (IP), inter-institutionally collaborative articles (*CP*), first-author articles (*FP*), corresponding-author articles (RP), single-author articles (SP) as well as citation indicator CPP_{2019} were applied to compare the top 10 institutions (Table 5). Five of the top 10 institutions were universities and other five were research centres. Indian Institutes of Technology took the leading position for the five publication indicators with TP of 138 articles (4.8% of 2,903 articles), IP with 73 articles (5.0% of 1,465 institutional independent articles). CP of 65 articles (4.5% of 1.438 interinstitutionally collaborative articles), FP of 97 articles (3.3% of 2,903 first-author articles), RP of 101 articles (3.5% of 2.884 corresponding-author articles), Jadavpur University, Andhra University, and Government Meera Girls College ranked the top in the single-author articles with SP of six articles (6.4% of 94 single-author articles) respectively. Panjab University, Anna University, and Indian Veterinary Research Institute had no single-author articles. Compare the top10 productive institutes, articles published by the Indian Institutes of Technology as the first-author and the corresponding-author had the highest CPP₂₀₁₉ of 50 and 49, respectively. The most frequently cited drinking water article in India was an institutional independent article by Jain and Pradeep from the Indian Institutes of Technology [38]. Articles published by Jadavpur University as single-author had the highest CPP₂₀₁₉ of 16. However, a bias appeared because the Indian Institute of Technology have branches in many different cities [74]. At present, the articles of this institute were pooled as one heading, and articles divided into branches would result in different rankings.

"In experimental science. the accepted convention is that the most important positions are first and last, and these positions are usually the corresponding author" [83,15]. "The firstauthor is that person who contributed most to the work, including conducting research and writing of the manuscript" [67,26]. "The correspondingauthor is perceived as the author contributing significantly to the article independently of the author position" [53]. "The corresponding-author supervised the planning and execution of the study and the writing of the paper [8]. In 2012, Ho proposed an indicator; the Y-index is related to the number of first-author publications (FP) and corresponding-author publications (*RP*). The Y-index combines two parameters (j,h), to evaluate the publication potential and contribution characteristics as a single index. This indicator has been used to compare authors in a research topic: metal-organic frame works [79] and occupational therapy" [7].

The Y-index is defined as [27,29]

$$j = FP + RP \tag{1}$$

$$h = \tan^{-1} \left(\frac{RP}{FP} \right)$$
(2)

Where *j* is the publication potential, a constant related to publication quantity; and *h* is publication characteristics which can describe the proportion of RP to FP. The greater the value of *j*, the more the contribution of the first-and corresponding-author articles. Different values of *h* represent different proportions of corresponding-author articles from first-author articles.

 $h=\pi/2$, indicates only corresponding-author articles, *j* is the number of corresponding-author articles;

 $\pi/2 > h > 0.7854$ indicates more correspondingauthor articles;

h=0.7854 indicates the same number of first-and corresponding-author articles;

0.7854>h>0 indicates more first-author articles;

h=0, indicates only first-author articles, j is the number of first-author articles.

In total, 2,814 (97% of 2,903 articles) drinking water articles by India in the SCI-EXPANDED with both first-and corresponding-author information were selected to calculate Y-index for the authors. A total of 2,814 articles were published 7,809 authors by in which 5.241authors (67% of 7,809 authors) had no firstcorresponding-author articles nor with Yindex=(0,0); 647 (8.3%) authors published only corresponding-author articles with $h=\pi/2$; 141 (1.8%) authors published more correspondingauthor articles with $\pi/2 > h > 0.7854$; 747 (9.6%) authors published the same number of first-and corresponding-author articles with h=0.7854; 93 (1.2%) authors published more first-author articles with 0.7854>h>0; and 940 (12%) authors published only first-author articles with h=0.

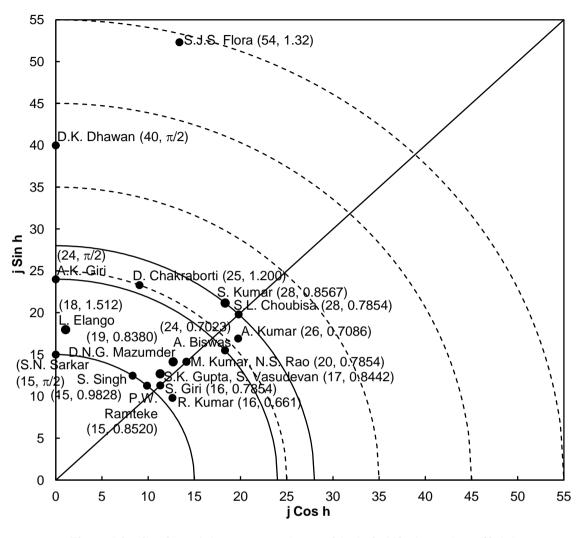


Fig. 3. Distribution of the top19 authors with their Y-index values (j≥15)

Fig. 3 shows distribution of the Y-index (j,h) of the top 19 authors with \geq 15. Each dot represents one value of the Y-index (j,h) that could be one author or many authors [30], for example M. Kumar and N.S. Raowith Y-index = (20, 0.7854). S.J.S. Flora had the highest *j* of 54 with Y-index= (54, 1.320). Flora published 44 articles including 11 first-author articles and 43 correspondingauthor articles. D.K. Dhawan ranked second with a j of 40. Dhawan published only 40 corresponding-author articles with Y-index= (40, $\pi/2$). S.N. Sarkar (15, $\pi/2$), S. Singh (15, 0.9828), and P.W. Ramteke (15, 0.8520) had the same publication potential with *j* of 15 for all. It is clear that all these authors are located on the same curve (j= 15) in Fig. 3, indicating that they have different publication characteristics. Sarkar published only corresponding-author articles with *h* of $\pi/2$, followed by Singh published seven firstauthor articles and eight corresponding-author articles with h of 0.9828, and Ramteke published five first-author articles and nine correspondingauthor articles with h of 0.8520. Similarly, A.K. Giri (24, $\pi/2$) and A. Biswas (24, 0.7023) are located on the same curve (i= 24). Giri has only 24 corresponding-author articles while Biswas has 13 first-author articles and 11 correspondingauthor articles. S. Kumar (28, 0.8567) and S.L. Choubisa (28, 0.7854) are located on the same curve (j=28). Kumar has a higher ratio of corresponding-author articles to first-author articles while Choubisa has a lower ratio of corresponding-author articles to first-author articles. These authors with the same value of *j* and different *h*, had the same potential to publish articles but totallv different publication characteristics. Furthermore, S.L. Choubisa (28, 0.7854), M. Kumar (20, 0.7854), and S. Giri (16, 0.7854) are located on the same straight line (h =0.7854), indicating that they have different publication potential but the same publication characteristics. Similarly, D.K. Dhawan (40, $\pi/2$),

A.K. Giri (24, $\pi/2$), and S.N. Sarkar (15, $\pi/2$) are located on the same straight line ($h = \pi/2$). Dhawan had a higher publication potential with *j* of 40 followed by Giri with *j* of 24, and Sarkar with *j* of 15. However, it was pointed out that a bias in analysis of authorship might occur when different authors had the same name or one author used different names (eg. Maiden names) in their articles[82].

3.5 Top Ten Most Frequently Cited Drinking Water Articles by India

"The total number of citations of a document in the Web of Science Core Collection is updated from time to time. Ho's group proposed citation indicators TC_{vear} [80] and C_{vear} [27]". "The advantage of using TC_{year} and C_{year} is that they and are immutable ensure repeatability compared with the citation index of the Web of Science Core Collection" [20]. "Citation frequency is considered to reflect the impact of scientific publications, although not necessarily quality" [6]. "The best articles can be classified as articles that most researchers can read and cite in peer-reviewed journals"[68]. Table 6 listed the 10 most frequently cited articles with two citation indicators [27]. Two of the 10 articles were and published in Separation Purification $(IF_{2019}=5.774)$ Technology and Analyst (IF₂₀₁₉=3.978), respectively. Indian Institutes of Technology published the most of five articles,

followed by Jadavpur University with three. D. Chakraborti published the most three articles. Citation history of the top 10 articles were presented in Figs. 4 and 5. An article impact might not be always high [20,29]. Highly cited article by Chatterjee et al. [12] had TC₂₀₁₉ of 413 ranked 3rd but had lower impact in 2019 with C_{2019} of 7 ranked 238th. Similarly, an article by Das et al. [17] had TC_{2019} of 352 ranked 6th and C_{2019} of 10 ranked 128th. Although some recently published articles in the past few years have great potential, their TC_{2019} is not high. Therefore, articles that had an impact in 2019 are also concerned. An article titled "SERS and fluorescence-based ultrasensitive detection of mercury in water" [51] had TC_{2019} of 50 ranked 258th and C_{2019} of 32 ranked 8th.

3.6 Research Focuses and their Development Trends

"Ho's group proposed distribution of words in article titles, abstracts, author keywords, and *Key Words Plus* in different periods as information to evaluate main research focuses and find their development trends in research topics" [81,79].The results of keyword analyses provide information about the main and possible research foci as each word cluster comprised several supporting words. Thus, the development of the five major pollutants in drinking water research in India was found.

Rank (<i>TC</i> ₂₀₁₉)	Rank (C ₂₀₁₉)	Title	Country	Reference
1 (503)	4 (54)	Potential of silver nanoparticle-coated polyurethane foam as an antibacterial water filter	India	Jain and Pradeep [38]
2 (475)	3 (62)	Fluoride in drinking water and its removal	India	Meenakshi and Maheshwari [55]
3 (413)	238 (7)	Arsenic in ground water in six districts of West Bengal, India: The biggest arsenic calamity in the world. Part I. Arsenic species in drinking water and urine of the affected people	India	Chatterjee et al. [12]
4 (391)	7 (33)	Equilibrium, kinetics and thermodynamic studies for adsorption of As(III) on activated alumina	India	Singh and Pant [71]
5 (373)	9 (31)	Equilibrium, kinetics and breakthrough studies for adsorption of fluoride on activated alumina	India	Ghorai and Pant [23]
6 (352)	128 (10)	Arsenic in ground water in six districts of	India	Das et al.

	Table 6.	The top	10 most	frequently	y cited	articles
--	----------	---------	---------	------------	---------	----------

Maraddi and Ho; Curr. J. Appl. Sci. Technol., vol. 41, no. 44, pp. 24-42, 2022; Article no.CJAST.94139

Rank (<i>TC</i> ₂₀₁₉)	Rank (C ₂₀₁₉)	Title	Country	Reference
		West Bengal, India: The biggest arsenic calamity in the world. Part 2. Arsenic concentration in drinking water, hair, nails, urine, skin-scale and liver tissue (biopsy) of the affected people		[17]
7 (347)	27 (21)	Arsenic levels in drinking water and the prevalence of skin lesions in West Bengal, India	USA, India	Mazumder et al. [54]
8 (302)	67 (13)	Adsorption of As(III) from aqueous solutions by iron oxide-coated sand	India	Gupta et al <i>.</i> [25]
9 (294)	53 (15)	Arsenic groundwater contamination in Middle Ganga Plain, Bihar, India: A future danger?	India	Chakraborti et al. [10]
10 (258)	11 (29)	Ratiometric detection of Cr ³⁺ and Hg ²⁺ by a naphthalimide-rhodamine based fluorescent probe	India, Italy	Mahato et al. [50]

 TC_{2019} : the total number of citations from Web of Science Core Collection since publication year to the end of 2019; C_{2019} : the number of citations of an article in 2019 only

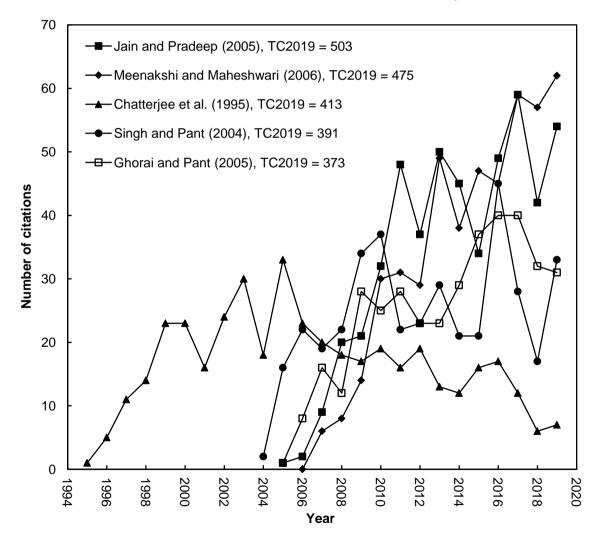


Fig. 4. The citation history of the top five most frequently cited articles

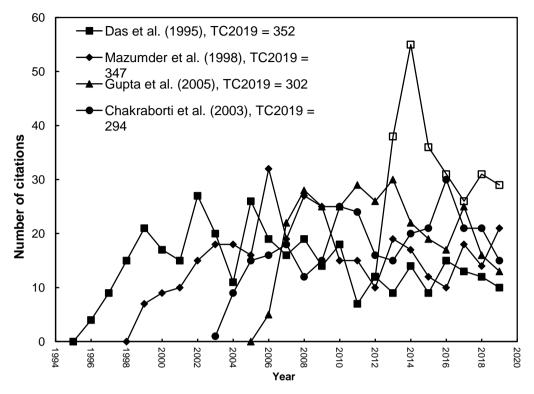


Fig. 5. The citation history of the top 6 to 10 most frequently cited articles

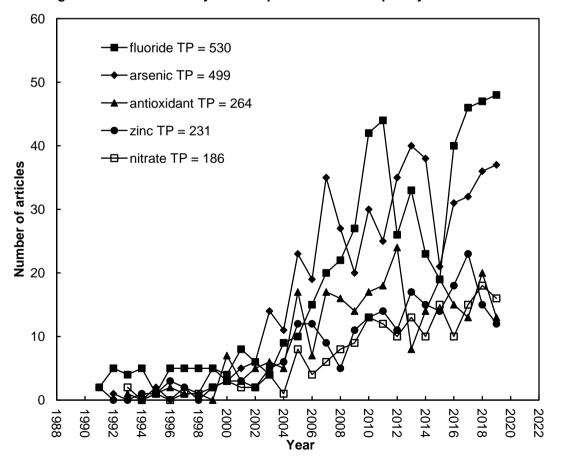


Fig. 6. Development trends of the five main pollutants

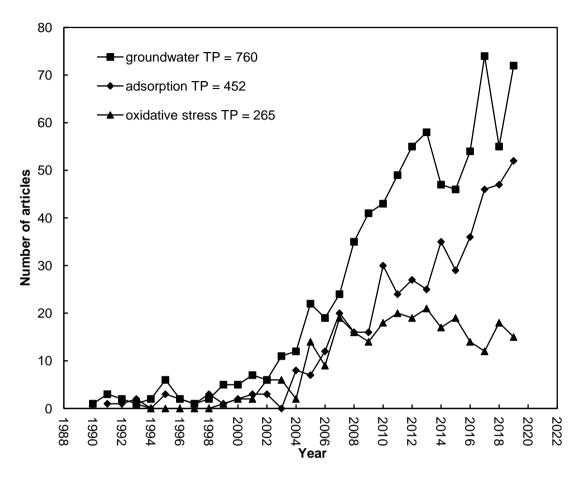


Fig. 7. Development trends of the three main topics

Fig. 6 shows the development of the five pollutants with supporting keywords as follows:

Fluoride: fluoride, fluoride, and fluorotic

Arsenic: arsenic, arsenic, arsenite, arsenate, and arsenical

Antioxidant: antioxidant, antioxidant, and antioxidants

Zinc: zinc, zinc, Zn, Zn²⁺, and Zn (II)

Nitrate: nitrate, nitrate, nitrates

Uranium: uranium, uranium, U, and U (VI)

The possible research hot topics in drinking water research in India were "groundwater", "adsorption", and "oxidative stress" with the most articles. "Groundwater" (groundwater, ground waters, and groundwater), "Adsorption" (adsorption, sorption, and bio sorption), and "oxidative stress" (oxidative stress) [41,59].The article number growth trends of the three different topics are compared in Fig. 7.

4. CONCLUSIONS

paper has research analysed This the publications on drinking water research in India listed in the Web of Science Core Collection from 1990 to 2019. We have observed that most of the publications were written in English. Totally 4263 documents were found, out of 3917 articles in that 2903 publications on drinking water research in India were published. It is found from the study that during the period 1990-2019, an exponential growth of publications in the field of drinking water. The Articles published before 2007 had higher annual citations per publication. Among 178 Web of Science categories, the most productive web of science subject categories of the study were 'environmental science', 'water 'toxicology'. resources' and Environmental Monitoring and assessment and Fluoride were the most productive journals. Among the countries collaborated the USA, UK and Germany were the most productive countries in drinking water research. Indian Institutes of Technology and Jadhavpur University were the high productive Indian institutions among Indian institutions. The possible research hot topics in drinking water research in India were "groundwater", "adsorption", and "oxidative stress" with the most articles. This paper would be very useful to the researchers & scientists who would like to carry out the research in the field of drinking water, particularly in India.

COMPETING INTERESTS

Authors have declared that no competing interests exist.

REFERENCES

- 1. Amina C, Lhadi LK, Younsi A and Murdy J. Environmental impact of an urban landfill on a coastal aquifer, J. Afr. Earth Sci. 2004;39(3–5):509–516.
- 2. Anwar F. Assessment and analysis of industrial liquid waste and sludge disposal at unlined landfill sites in arid climate, Waste Manage. 2003;23(9):817–824.
- 3. Ashwani Kumar and Das KC. Drinking water and sanitation faciligy in India and its linkages with diarrhoea among children under five: Evidences from recent data. Int. Journal of Humanities and Social Science Invention. 2014;3(4):50-60.
- Ayoob S and Gupta AK. Fluoride in drinking water: A review on the status and stress effects. Critical Reviews in Environmental Science and Technology. 2006;36(6):433-487.
 - DOI: 10.1080/10643380600678112
- Bohl D, Naffakh N, Heard JM. Long-term control of erythropoietin secretion by doxycycline in mice transplanted with engineered primary myoblasts. Nat Med. 1997;3:299–305.
- Brandt JS, Downing AC, Howard DL, Kofinas JD and Chasen ST. Citation classics in obstetrics and gynecology: The 100 most frequently cited journal articles in the last 50 years. American Journal of Obstetrics and Gynecology. 2010;203(4):Article Number: 355.e1-355.e7.
- Brown T, Gutman SA, Ho YS and Fong KNK. A bibliometric analysis of occupational therapy publications. Scandinavian Journal of Occupational Therapy. 2018;25(1):1-14. DOI: 10.1080/11038128.2017.1329344
- 8. Burman KD. "Hanging from the masthead": Reflections on authorship. Annals of Internal Medicine. 1982;97(4):602-605.

- Campbell L, Dixon DG, Hecky RE. A review of mercury in Lake Victoria, East Africa: implications for human and ecosystem health. J. Toxicol. Env. Health-Pt B-Crit. Rev. 2003;6:325–356.
- Chakraborti D, Mukherjee SC, Pati S, 10. Sengupta MK, Rahman MM, Chowdhury UK, Lodh D, Chanda CR, Chakraborty AK and Basul GK. Arsenic groundwater contamination in Middle Ganga Plain, India: А future danger? Bihar. Health Perspectives. Environmental 2003;111 (9):1194-1201. DOI: 10.1289/ehp.5966
- Charles FH, Swartz CH, Badruzzaman ABM, Nicole KB, Yu W, Ali A, Jay J, Beckie R, Niedan V, Brabander D. Groundwater arsenic contamination on the Ganges Delta: biogeochemistry, hydrology, human perturbations and human suffering on a large scale, Comptes Rendus Geosci. 2005;337(1/2):285–296.
- Chatterjee A, Das D, Mandal BK, Chowdhury TR, Samanta G, Chakraborti D. Arsenic in ground water in six districts of West Bengal, India: The biggest arsenic calamity in the world. Part I. Arsenic species in drinking water and urine of the affected people. Analyst. 1995;120 (3):643-650. DOI: 10.1039/an9952000643
- Chuang KY, Wang MH, Ho YS. Highimpact papers presented in the subject category of water resources in the Essential Science Indicators database of the Institute for Scientific Information. Scientometrics. 2011;87 (3):551-562. DOI: 10.1007/s11192-011-0365-2
- Colares GS, Dell'Osbel N, Wiesel PG, Oliveira GA, Lemos PHZ, da Silva FP, Lutterbeck CA, Kist LT, Machado EL. Floating treatment wetlands: A review and bibliometric analysis. Sci. Total Environ. 2020;714:136776.
- 15. Costas R, Bordons M. Do age and professional rank influence the order of authorship in scientific publications? Some evidence from a micro-level perspective. Scientometrics. 2011;88(1):145-161.
- 16. Dagdeviren H, Robertson SA. Access to water in the slums of sub-Saharan Africa. Dev. Polic. Rev. 2011;29:485–505.
- Das D, Chatterjee A, Mandal BK, Samanta G, Chakraborti D, Chanda B. Arsenic in ground water in six districts of West Bengal, India: The biggest arsenic calamity in the world. Part 2. Arsenic concentration

in drinking water, hair, nails, urine, skinscale and liver tissue (biopsy) of the affected people. Analyst. 1995;120(3): 917-924.

DOI: 10.1039/an9952000917

- FAO. Food, agriculture, and food security: developments since the world food conference and prospects, World Food Summit technical background document; 1996.
- Fu HZ, Wang MH and Ho YS. Mapping of drinking water research: A bibliometric analysis of research output during 1992– 2011. Sci. Total Environ. 2013b;443:757– 765.
- 20. Fu HZ, Wang MH and Ho YS. The most frequently cited adsorption research articles in the Science Citation Index (Expanded). Journal of Colloid and Interface Science. 2012;379(1):148-156. DOI: 10.1016/j.jcis.2012.04.051
- Genji Lasya, Gayatri Devi R and Jothi Priya A. Awareness of amount of drinking water by an individual – A survey. Drug Invention Today. 2018;10(10):2083-2085.
- Ghiglieri G, Pittalis D, Cerri G, Oggiano G. Hydrogeology and hydrogeochemistry of an alkaline volcanic area: the NE Mt. Meru slope (East African Rift – Northern Tanzania). Hydrol. Earth Syst. Sci. 2012;16:529–541.
- Ghorai S and Pant KK. Equilibrium, kinetics and breakthrough studies for adsorption of fluoride on activated alumina. Separation and Purification Technology. 2005;42(3):265-271. DOI: 10.1016/j.seppur.2004.09.001
- 24. Godfrey S, Labhasetwar PK and Datta S. Case-controlled cohort health indicator study of an integrated fluorosis mitigation program in India. Tecnologia y Ciencias del Agua. 2010;1(1):35-45.
- Gupta VK, Saini VK and Jain N. Adsorption of As(III) from aqueous solutions by iron oxide-coated sand. Journal of Colloid and Interface Science 2005;288(1):55-60. DOI: 10.1016/j.jcis.2005.02.054
- 26. Herbertz H and Müller-Hill B. Quality and efficiency of basic research in molecular biology: A bibliometric analysis of thirteen excellent research institutes. Research Policy. 1995;24(6):959-979.
- Ho YS Top-cited articles in chemical engineering in Science Citation Index Expanded: A bibliometric analysis. Chinese Journal of Chemical Engineering. 2012;20(3):478-488.

DOI: 10.1016/S1004-9541(11)60209-7

- Ho YS. The top-cited research works in the Science Citation Index Expanded. Scientometrics. 2013;94 (3):1297-1312. DOI: 10.1007/s11192-012-0837-z
- 29. Ho YS. A bibliometric analysis of highly cited articles in materials science. Current Science. 2014a;107(9):1565-1572.
- Ho YS. Classic articles on social work field in Social Science Citation Index: A bibliometric analysis. Scientometrics. 2014b;98(1):137-155. DOI: 10.1007/s11192-013-1014-8
- Ho YS. Comment to: Qi, Yi, et al. Bibliometric analysis of algal-bacterial symbiosis in wastewater treatment. Int. J. Environ. Res. Public Health 2019, 16, 1077. International Journal of Environmental Research and Public Health. 2019a;16(11):Article Number: 2034.
- 32. Ho YS. Rebuttal to: Su et al. The neurotoxicity of nanoparticles: A bibliometric analysis. Vol. 34, pp. 922–929. Toxicology and Industrial Health. 2019b;35(6):399-402.
- Ho YS. Bibliometric analysis of the Journal of Orthopaedic Research from 1991 to 2018. Orthopedic Research Online Journal. 2019c;6(2):574-584.
 DOI: 10.31031/OPROJ.2019.06.000632
- Ho YS, Fu HZ. Mapping of metal-organic frameworks publications: A bibliometric analysis. Inorganic Chemistry Communications 2016;73:174-182. DOI: 10.1016/j.inoche.2016.10.023
- 35. Ho YS. Classic papers published by Taiwanese scientists in the science citation index expanded: A bibliometric study. COLLNET Journal of Scientometrics and Information Management. 2018;12(1):83-95.

DOI: 10.1080/09737766.2017.1400752

36. Ho YS, Siu E and Chuang KY. A bibliometric analysis of dengue-related publications in the Science Citation Index Expanded. Future Virology. 2016;11(9): 631-648.

DOI:10.2217/fvl-2016-0057

- Hunter PR, Macdonald AM, Carter RC. Water supply and health. PLoS Med. 2010;7(11):e1000361.
 DOI: 10.1371/journal.pmed.1000361.
- 38. Jain P and Pradeep T. Potential of silver nanoparticle-coated polyurethane foam as antibacterial water filter. Biotechnology and Bioengineering. 2005;90(1):59-63.

DOI: 10.1002/bit.20368

- Kabra K, Chaudhary R, Sawhney RL. Treatment of hazardous organic and inorganic compounds through aqueousphase photocatalysis: A review. Industrial & Engineering Chemistry Research. 2004;43(24):7683-7696. DOI: 10.1021/ie0498551
- 40. Karki MMS. Environmental science research in India: An analysis of publications. Scientometrics. 1990;18(5-6):363-373.
- 41. Kass A, Yechieli Gavrieli Y, Vengosh A. Starinsky, The impact of freshwater and wastewater irrigation on the chemistry of shallow groundwater: a case study from the Israeli Coastal aquifer, J. Hydrol. 2005;300(1–4):314–331.
- 42. Khan MA, Ho YS. Arsenic in drinking water: A review on toxicological effects, mechanism of accumulation and remediation. Asian J. Chem. 2011; 23:1889–1901.
- 43. Kolpin DW, Furlong ET, Meyer MT, Thurman EM, Zaugg SD, Barber LB, et al. Pharmaceuticals, hormones and other organic wastewater contaminants in U.S. streams 1999–2000: A national reconnaissance. Environ Sci Technol. 2002;36:1202–11.
- 44. Kumar M, Kumari K, Ramanathan A, Saxena R. A comparative evaluation of groundwater suitability for irrigation and drinking purposes in two intensively cultivated districts of Punjab, India. Environmental Geology. 2007;53(3): 553-574.

DOI: 10.1007/s00254-007-0672-3

- 45. Li Z and Ho YS. Use of citation per publication as an indicator to evaluate contingent valuation research. Scientometrics. 2008;75(1):97-110. DOI: 10.1007/s11192-007-1838-1
- 46. Liu A, Ming J and Ankumah RO. Nitrate contamination in private wells in rural Alabama, United States, Sci. Tot. Environ. 2005;346(1–3):112–120.
- 47. Long X, Huang JZ and Ho YS. A historical review of classic articles in surgery field. American Journal of Surgery. 2014;208(5):841-849. DOI: 10.1016/j.amjsurg.2014.03.016
- 48. Mackenzie WR, Hoxie NJ, Proctor ME, Gradus MS, Blair KA, Peterson DE, et al. A massive outbreak in Milwaukee of cryptosporidium infection transmitted

through the public water-supply. N Engl J Med. 1994;331:161–167.

- 49. Mahata J, Basu A, Ghoshal S, Sarkar JN, Roy AK, Poddar G, Nandy AK, Banerjee A, Ray K, Natarajan AT, Nilsson R, Giri AK. Chromosomal aberrations and sister chromatid exchanges in individuals exposed to arsenic through drinking water in West Bengal, India. Mutation Research-Genetic Toxicology and Environmental Mutagenesis. 2003;534(1-2):133-143. DOI: 10.1016/S1383-5718(02)00255-3.
- Mahato P, Saha S, Suresh E, Di Liddo R, Parnigotto PP, Conconi MT, Kesharwani MK, Ganguly B and Das A. Ratiometric detection of Cr³⁺ and Hg²⁺ by a naphthalimide-rhodamine based fluorescent probe. Inorganic Chemistry. 2012;51(3):1769-1777. DOI: 10.1021/ic202073q
- 51. Makam P, Shilpa R, Kandjani AE, Periasamy SR, Sabri YM, Madhu C, Bhargava SK, Govindaraju T. SERS and fluorescence-based ultrasensitive detection of mercury in water. Biosensors & Bioelectronics. 2018;100:556-564. DOI: 10.1016/j.bios.2017.09.051
- 52. Manz F, Wentz A. Hydration status in the United States and Germany. Nutr Rev. 2005;63:55-62.
- 53. Mattsson P, Sundberg CJ, Laget P. Is correspondence reflected in the author position? A bibliometric study of the relation between corresponding-author and by line position. Scientometrics. 2011; 87(1):99-105.
- 54. Mazumder DNG, Haque R, Ghosh N, De BK, Santra A, Chakraborty D, Smith AH. Arsenic levels in drinking water and the prevalence of skin lesions in West Bengal, India. International Journal of Epidemiology. 1998;27(5):871-877. DOI: 10.1093/ije/27.5.871
- 55. Meenakshi and Maheshwari RC. Fluoride in drinking water and its removal. Journal of Hazardous Materials. 2006;137(1): 456-463.

DOI: 10.1016/j.jhazmat.2006.02.024

- 56. Mohan D and Pittman Jr. CU. Arsenic removal from water/wastewater using adsorbents: A critical review. Journal of Hazardous Materials. 2007;142(1-2):1-53. DOI: 10.1016/j.jhazmat.2007.01.006
- 57. Mohapatra M, Anand S, Mishra BK, Giles DE, Singh P. Review of fluoride removal from drinking water. Journal of

Environmental Management. 2009; 91(1):67-77.

DOI: 10.1016/j.jenvman.2009.08.015

- Monge-Nájera J, Ho YS. El Salvador publications in the Science Citation Index Expanded: subjects, authorship, collaboration and citation patterns. Revista de Biología Tropical. 2017;65(4): 1428-1436. DOI: 10.15517/rbt.v65i4.28397
- 59. Muhammad IT, Afzal S and Hussain I. Pesticides in shallow groundwater of Bahawalnagar, Muzafargarh, D.G. Khan and Rajan Pur districts of Punjab, Pakistan, Environ. Int. 2004;30(4):471– 479.
- 60. Mulligan CN, Yong RN and Gibbs BF. Remediation technologies for metal contaminated soils and groundwater: an evaluation, Eng. Geol. 2001;60 (1–4): 193–200.
- Oren O, Yechieli Y, Bohlke JK and Dody A. Contamination of groundwater under cultivated fields in an arid environment, Central Arava Valley, Israel, J. Hydrol. 2004;290(3/4):312–328.
- 62. Pouris A and Ho YS. Research emphasis and collaboration in Africa. Scientometrics. 2014;98:2169–2184.
- 63. Pradeep T Anshup. Noble metal nanoparticles for water purification: A critical review. Thin Solid Films. 2009; 517(24):6441-6478. DOI: 10.1016/j.tsf.2009.03.195
- 64. Pushpangadan K. Drinking water and wellbeing in India data envelopment analysis. Paper presented at the National Water Seminar at CESS, Hyderabad. 2003;10: 1-13.
- 65. Rahman M, Haque TL, Fukui T. Research articles published in clinical radiology journals: trend of contribution from different countries, Academic Radiology. 2005; 12(7):825-829.
- Reimann C, Bjorvatn K, Frengstad B, Melaku Z, Tekle-Haimanot R, Siewers U. Drinking water quality in the Ethiopian section of the East African Rift Valley I-data and health aspects. Sci. Total Environ. 2003;311:65–80.
- Riesenberg D, Lundberg GD. The order of authorship: Who's on first. JAMA-Journal of the American Medical Association, 1990;264(14):1857.
 DOI:10.1001/jama.264.14.1857.
 - DOI:10.1001/jama.264.14.1857.
- 68. Robinson JK, Callen JP. The best of the best: A new section led by Henry W. Lim,

MD. Archives of Dermatology. 2010; 146(5):554.

- 69. Rukah A, Alsokhny K. Geochemical assessment of groundwater contamination with special emphasis on fluoride concentration, North Jordan, Chem. Erde Geochem. 2004;64(2):171–181.
- Samuels WB, Taylor PL, Evenhouse PB, Bondelid TR, Eggers PC, Hanson SA. The environmental display manager: A tool for water-quality data integration. Water Resour. Bull. 1991;27:939–956.
- Sarvinder Singh T, Pant KK. Equilibrium, kinetics and thermodynamic studies for adsorption of As (III) on activated alumina. Separation and Purification Technology. 2004;36(2):139-147. DOI: 10.1016/S1383-5866(03)00209-0
- 72. Smil V. Long-range perspectives on inorganic fertilizers in global agriculture. Second Travis P. Hignett Memorial Lecture, IFDC Lecture Series LS-2, IFDC, Muscle Shoals, Alabama, USA; 1999
- 73. Stanaway JD, et.al. Global, regional, and national comparative risk assessment of 84 behavioural, environmental and occupational, and metabolic risks or clusters of risks for 195 countries and territories. 1990-2017: А systematic analysis for the Global Burden of Disease Study 2017. Lancet. 2018; 392(10159):1923-1994. DOI: 10.1016/S0140-6736(18)32225-6
- 74. Tanaka H, Ho YS. Global trends and performances of desalination research. Desalination and Water Treatment. 2011;2 5(1-3):1-12.

DOI: 10.5004/dwt.2011.1936

75. Usman M, Ho YS. A bibliometric study of the Fenton oxidation for soil and water remediation. Journal of Environmental Management. 2020;270:Article Number 110886.

DOI: 10.1016/ j.jenvman.2020.110886

- Vanzetto GV, Thome A. Bibliometric study of the toxicology of nanoescale zero valent iron used in soil remediation. Environ. Pollut. 2019;252:74–83.
- 77. Wambu Enos W, Ho Yuh-Shan. A bibliometric analysis of drinking water research in Africa. Water SA. 2016; 42(4):612-620.
- 78. Wang MH, Yu TC, Ho YS. A bibliometric analysis of the performance of water research. Scientometrics. 2010;84:813–20.
- 79. Wang CC, Ho YS. Research trend of metal-organic frame works: A bibliometric

analysis. Scientometrics. 2016;109(1): 481-513. DOI: 10.1007/s11192-016-1986-2

- Wang MH, Fu HZ, Ho YS. Comparison of universities' scientific performance using bibliometric indicators. Malaysian Journal of Library & Information Science. 2011; 16(2):1-19.
- Zhang GF, Xie SD, Ho YS. A bibliometric analysis of world volatile organic compounds research trends. Scientometrics. 2010;83(2):477-492.

DOI: 10.1007/s11192-009-0065-3

- Zhang J, Wang MH, Ho YS. Bibliometric analysis of aerosol research in meteorology and atmospheric sciences. International Journal of Environment and Pollution. 2012;49(1-2):16-35. DOI:10.1504/IJEP.2012.049733
- Zuckerman HA. Patterns of name ordering among authors of scientific papers: A study of social symbolism and its ambiguity. American Journal of Sociology. 1968; 74(3):276-291.

© 2022 Maraddi and Ho; This is an Open Access article distributed under the terms of the Creative Commons Attribution License (http://creativecommons.org/licenses/by/4.0), which permits unrestricted use, distribution, and reproduction in any medium, provided the original work is properly cited.

Peer-review history: The peer review history for this paper can be accessed here: https://www.sdiarticle5.com/review-history/94139